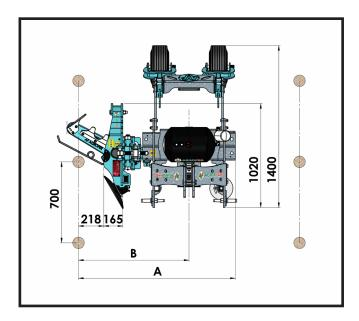
# SYMPLEX DX

- Chassis carried to the 3 points of the lift
- Cut-tube profile chassis
- 2 adjustable rubber wheels
- Hydraulic system
- 550 mm blade tool
- Double-acting feeler cylinder

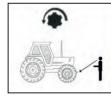




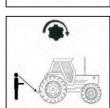
MOD. mm	Kg	A min-max	B min-max	HP	min-max	mm 700 mm
PICCOLO		1715 - 2215	1080 - 1580	30	50-200	1700
MEDIO	DA 360 A 580	1915 - 2415	1280 - 1780	30	50-200	2500
GRANDE		2015 - 2515	1380 - 1880	30	50-200	3000

### **SYMPLEX DX EASY Electronic**

- System operation with tractor oil
- FIXED TL 60 DX blade head, no inclination
- HYDRAULIC telescopic extension of the TL 60 DX blade head with tractor oil operation, 500mm extension
- 12 volt electric pushbutton panel on the tractor for emergency return of the TL 60 DX blade head
- Tractor with 2 pairs of double-acting hydraulic jacks
- LT 30 tractor



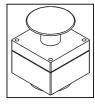
### **TO CONFIRM**



**FRONT** 

OR

**REAR** 



**REAR OR FRONT** 

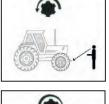
ı	_
1	_
П	


#### **SYMPLEX DX ECO Electronic**

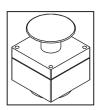
#### **REAR OR FRONT**


- System operation with tractor oil
- HYDRAULIC oblique inclination of the TL 60 DX blade head + 15°-15° tractor oil operation
- HYDRAULIC telescopic extension of the TL 60 DX blade head with tractor oil operation, 500mm extension
- 12 volt ELECTRIC pushbutton panel on the tractor for emergency return of the TL 60 DX blade head
- Tractor with N3 pairs of double-acting hydraulic jacks
- · LT 30 tractor












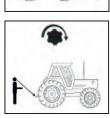
# **SYMPLEX DX TOP Electronic**

### **REAR OR FRONT**

- · System operation with pump and oil tank
- HYDRAULIC oblique inclination of the TL 60 DX blade head + 15°-15° tractor oil operation
- HYDRAULIC telescopic extension of the TL 60 DX blade head with tractor oil operation, 500mm extension
- 12 volt ELECTRIC pushbutton panel on the tractor for emergency return of the TL 60 DX blade head
- · Tractor with 2 pairs of double-acting hydraulic jacks
- Tractor PTO socket 540 or 1000
- Pump kit fixed to the frame (1 pump)
- · Cardan shaft
- · LT 30 tractor

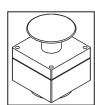
**TO CONFIRM** 







**FRONT** OR

**REAR** 





# **REVERSIBLE**



ONLY MOD. TOP

## KIT REVERSIBLE

